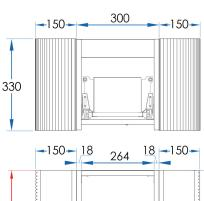
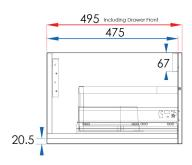
KIMBERLEY

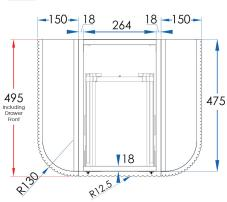
Curved Wall Hung Vanity 600mm Beech Finish











SPECIFICATIONS

Size 600x330x495mm (Including Drawer)

Material Moisture Resistant 2 Pac with Full Length Extension Runners with Adaptive Cushioning which close gently and silently.

DTC Drawer Runner Hardware.

Colour/Finish Beech Finish Cabinet, Beech Finish Drawer Front and 2x Curved Corner cabinets with a sleek look and delicate detailing.

Installation Wall Mount Code KCW600-T

Warranty 5 Year replacement product and parts: 1 year labour

Important Info This vanity requires a VUBEND02 (U-Bend). Sold Separately.

Notes Tops, Handles, Tapware and Basins Sold Separately

Disclaimer This product is comprised of natural materials. Each piece is unique to the next and will have colour variations including

knots, texture and grain variations that will vary between each piece. Please be aware your product may not appear as per

the image shown online or displayed in-store.



Available at hb Highgrove Bathrooms.com.au

Due to our policy of continuous development, all designs and measurements are intended only as a guide and are subject to change without notice. Being hand made products they are subject to a size variance E&OE. This brochure is representative of the actual products at time of printing. Please confirm all particulars before purchase. Casa Lusso recommends having the product on site before commencing rough in. For our own established efforts supporting environmental and health preservation all of our Vanities are made to the commercially recognised E1 Standard.